

Wood is a global leader in consulting and engineering across energy and materials.

Strategic progress and strong growth in the first year of our strategy.

Delivered results in line with expectations - revenue growth across all business units, strong EBITDA growth

Continued growth momentum - order book up 7% like-for-like, improved pricing

Growing our sustainable solutions business to \$1.3 billion - up 15%, now 22% of the Group

Simplification to enhance strategic delivery.

Focus on driving higher margins -

through growth, evolving business mix, improved pricing and taking action on cost

Simplification programme to drive efficiency - to improve both EBITDA and EBIT margins and future cash generation

Aligning our portfolio with our strategy - sale process of EthosEnergy progressing with smaller disposals to follow

Upgraded our outlook.

Upgraded 2024 outlook

- Adjusted EBITDA growth towards the top end of our mid to high single digit target (before disposals)
- Cash performance to continue to improve

Upgraded medium-term outlook

- Simplification programme expected to add to our growth potential, leading to EBITDA growth in 2025 above our medium-term target
- On-track to deliver significant free cash flow in 2025

We operate across two end markets:



Energy

Oil & Gas | Hydrogen Carbon Capture



Materials

Minerals | Chemicals Life Sciences

With cross-cutting solutions:



Decarbonisation

Enabling clients to reach net zero through sustainable design and operations



Digital

Leading independent partner for operational technology & digital transformation

Delivered across three business units:



Consulting



Projects



Operations

Growth drivers

\$240bn

2026 total global addressable market in core geographies.

Large markets with solid growth.



Oil & Gas

Delivering energy security



Chemicals

Rising global demand

Small markets with substantial growth.



Hydrogen

Enabling energy transition



Carbon Capture

Enabling energy

Large markets where we will significantly grow our share.



Minerals

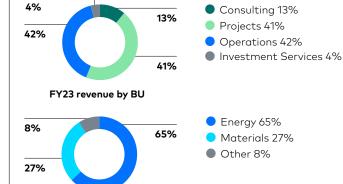
Minerals for net zero



Life sciences

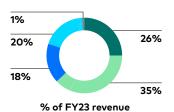
Rising global demand

Business splits



FY23 revenue by sector

Geographical split



- Europe 26%
- Americas 35%
- Middle East & Africa 18%
- Asia Pacific 20%
- Rest of the world 1%

Consulting

- Technical and digital advisory business delivering high margins
- · Blue chip client base across energy and materials
- · Broad set of solutions aligned to client's toughest challenges
- Deep domain expertise coupled with operational technology capabilities
- · Flexibility to act standalone or together alongside Projects and Operations

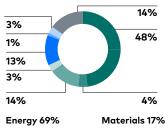
Projects

- Excel in managing complexity through high value capital investment solutions
- · Balanced portfolio across energy and materials built on strong customer partnerships
- · A third of what we do today is delivering sustainable solutions
- · Global operating model embedded

Operations

- · A market leader in energy operations, delivering highly skilled, integrated technical solutions across critical infrastructure
- · Strong, long term client partnerships with great order book visibility
- · Delivering steady, predictable performance, majority of work is cost reimbursable with strong operating cash conversion
- · Growth will be driven by helping clients maximise energy and minimise emissions - ensuring energy security | delivering solutions to decarbonise and digitalise | enabling a sustainable energy transition

FY23 revenue by sector



Oil & Gas 48% Power 4% Renewables 14%

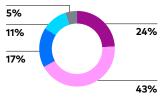
Hydroaen &

CCUS 3%

Refining &

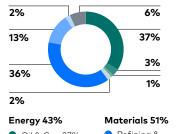
- Chemicals 13% Minerals 1%
- Life Sciences 3% Other 14%

FY23 revenue by geography



- Europe 24%
- Americas 43%
- Middle East & Africa 17%
- Asia Pacific 11%
- Rest of the world 5%

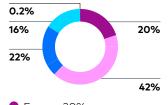
FY23 revenue by sector





FY23 revenue by geography

Other 6%

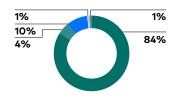


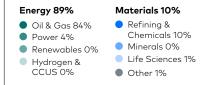
Europe 20%

CCUS 2%

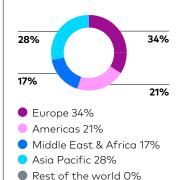
- Americas 42% Middle East & Africa 22%
- Asia Pacific 16%
- Rest of the world 0.2%

FY23 revenue by sector

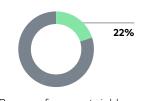




FY23 revenue by geography



Sustainable solutions



Revenue from sustainble solutions 22%

Primary sustainability themes

Energy

- · Renewable energy
- Hydrogen
- · Carbon capture & storage
- · Power & electrification
- Battery storage
- LNG

Materials

- · Waste-to-energy
- Sustainable fuels/feedstocks
- · Materials recycling
- · Circular economy
- · Energy transition minerals
- Life sciences

Decarbonisation

- · Carbon reduction activities
- Asset optimisation / Efficiency improvements
- Late life asset solutions / Decommissioning

Disclaimer

The information and opinions contained in this Factsheet (the "Document") do not purport to be comprehensive, are provided as at the date of the Document and are subject to change without notice. The Company is not under any obligation to update or keep current the information contained herein. Statements in this Document, including those regarding the possible or assumed future or other performance of the Company or its industry or other trend projections, as well as statements about the Company's or its management's beliefs or expectations, may constitute forward-looking statements. By their nature, forward-looking statements involve known and unknown risks, uncertainties and other factors, many of which are beyond Wood's control. These risks, uncertainties and factors may cause actual results, performance or developments to differ materially from those expressed or implied by such forward-looking statements. Accordingly, no representation is made that any of the forward-looking statements will come to pass or that any forecast results will be achieved.